

Market Movement from 30th Jan 2023 to 04th Feb 2023.

- NY March traded all week ups and down all alternate day but in small range of 85 to 87 cent. Better export sales support the price but ultimately close in red. NY March close with loss of 146 points W/W.
- Export sales was decent 1,70,000 bales for week. Shipment also improve to 2,20,000 bales.
- In India Shankar-6 rate was under pressure and not able to move higher. As daily arrival pace is higher than daily requirement.
- Basis were not attractive to get export order but yarn export and domestic demand are improving. It is some supportive signal for market.
- In next week arrival will improve.



Global <u>US Weekly Export Sales</u>

- Net UPLAND sales of 1,71,200 RB for 2022-2023 were down 20 percent from the previous week, but up 28 percent from the prior 4week average. Increases primarily for China (1,19,800 RB, including decreases of 3,300 RB), Turkey (44,000 RB, including decreases of 11,800 RB), Indonesia (8,800 RB, including 1,600 RB switched from Japan and decreases of 300 RB), Taiwan (2,000 RB), and Japan (900 RB), were offset by reductions primarily for Mexico (2,800 RB) and Thailand (1,200 RB).
- Net UPLAND sales of 20,200 RB for All F
 2023-2024 were reported for Turkey (18,000 RB) and Thailand (2,200 RB).

US Export Sales	26-Jan-2023			
Marketing Year 2022-23				
Upland Gross Sales	1,99,600			
Cancellation	28,500			
Net Upland Sales	1,71,100			
PIMA Gross Sales	3,000			
Cancellation	3,800			
Net PIMA Sales	-800			
Total Gross Sales	2,02,600			
Total Cancellation	32,300			
Total Net Sales	1,70,300			
Shipme	nts			
UPLAND	2,12,200			
PIMA	7,800			
Total Shipment	2,20,000			
Marketing Yes	ar 2023-24			
Net Upland Sales	20,200			
Net PIMA Sales	2,400			
Total Net Sales	22,600			
All Figures in US	Running Bale			

- UPLAND Exports of 2,12,200 RB were up 21 percent from the previous week and 41 percent from the prior 4-week average. The destinations were primarily to China (59,200 RB), Pakistan (45,300 RB), Turkey (24,400 RB), Vietnam (20,400 RB), and Mexico (18,000 RB).
- Net PIMA sales reductions of Pima totaling 800 RB for 2022-2023 were down noticeably from the previous week and from the prior 4-week average. Increases reported for Turkey (1,100 RB, including 100 RB switched from India), Egypt (900 RB), Pakistan (400 RB), and Japan (200 RB), were more than offset by reductions for Italy (1,300 RB), Taiwan (900 RB), Peru (900 RB), India (200 RB), and China (100 RB). Total net sales of PIMA totaling 2,400 RB for 2023-2024 were for Italy.
- PIMA Exports of 7,800 RB were up noticeably from the previous week and up 72 percent from the prior 4-week average. The destinations were primarily to India (5,400 RB), Indonesia (1,000 RB), Turkey (500 RB), Thailand (400 RB), and Japan (200 RB).

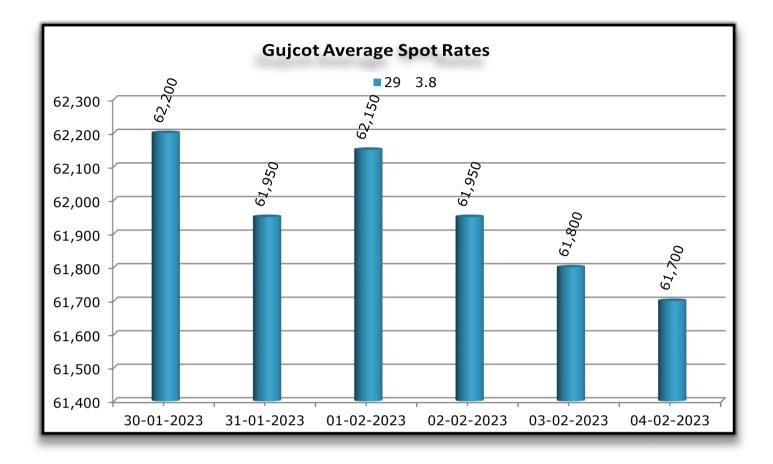


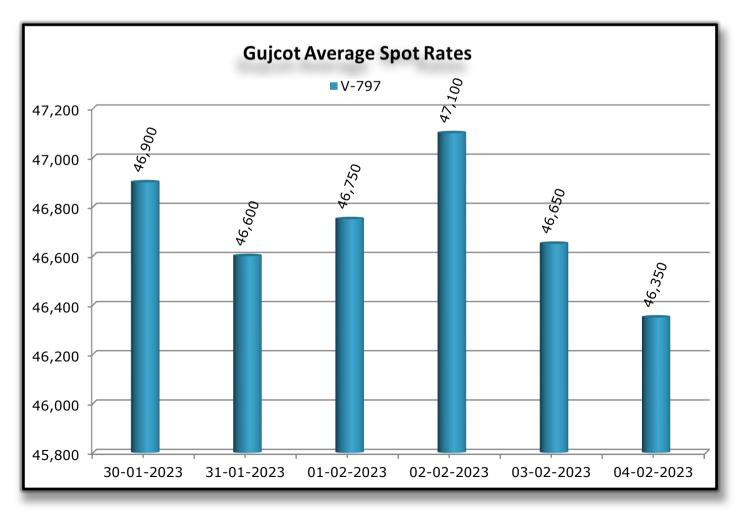
Gujarat Spot Rate Weekly Changes						
Variety	Variety Staple Mic. 28-01-2023 04-02-2023	Change	Change (in Per.)			
· · · · · · · · · · · · · · · · · · ·	Length		20 01 2023	0.01000	W/W	W/W
Shankar 6	29mm	3.8	62,100	61,700	-400	-0.65%
V-797	13% Trash		46,600	46,350	-250	-0.54%
MCX Spot Rate		29,820	29,830	10	0.03%	
USD-INR Exchange		81.52	81.82	0.30	0.37%	

Average Rate of Last week						
Variety	Staple Length	Mic.	Price Range			
			Low	High	Average Of 6 Days	
Shankar 6	29	3.8	61,700	62,200	61,958	
Shankar 6	28.5	3.7	No Quote	No Quote	No Quote	
Shankar 6	28	3.6	No Quote	No Quote	No Quote	
Shankar 6	27	3.2	No Quote	No Quote	No Quote	
Shankar 6	26	3.0	No Quote	No Quote	No Quote	
V-797 13% Trash			46,350	47,100	46,725	
MCX Spot Rate			29,760	29,940	29,853	
USD Exchange Rate			81.49	82.17	81.86	

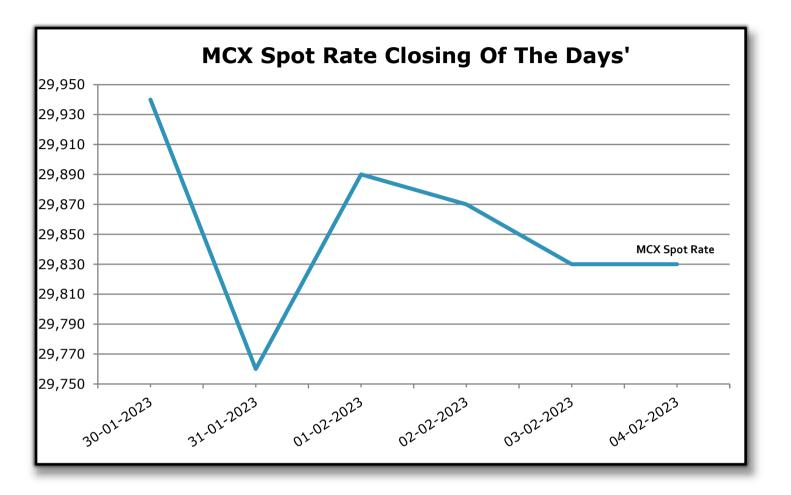
Rate Of Last Week						
Date	29 3.8	V-797	MCX Spot Rate	USD-INR Exchange		
30-01-2023	62,200	46,900	29,940	81.49		
31-01-2023	61,950	46,600	29,760	81.92		
01-02-2023	62,150	46,750	29,890	81.92		
02-02-2023	61,950	47,100	29,870	82.17		
03-02-2023	61,800	46,650	29,830	81.82		
04-02-2023	61,700	46,350	29,830	81.82		

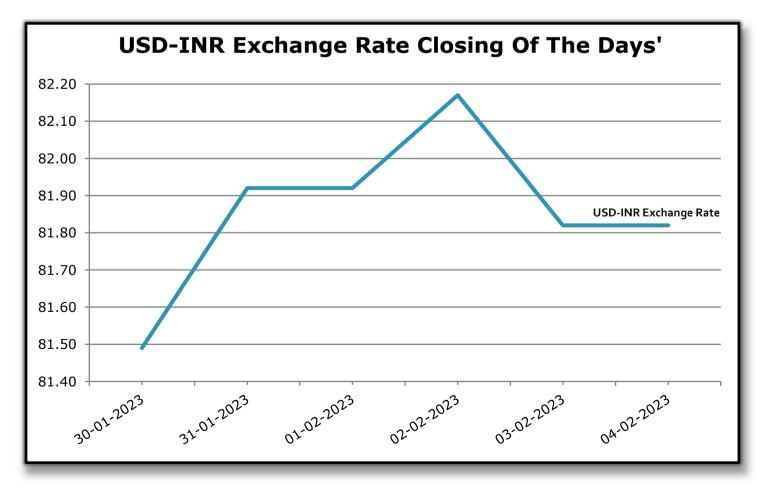






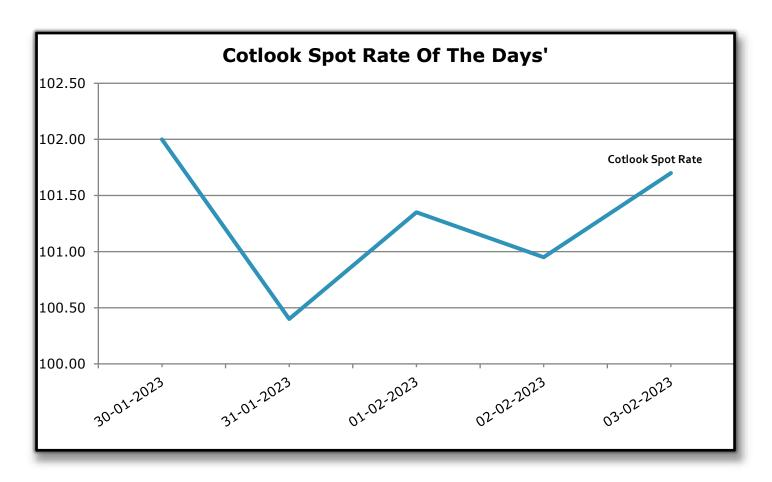




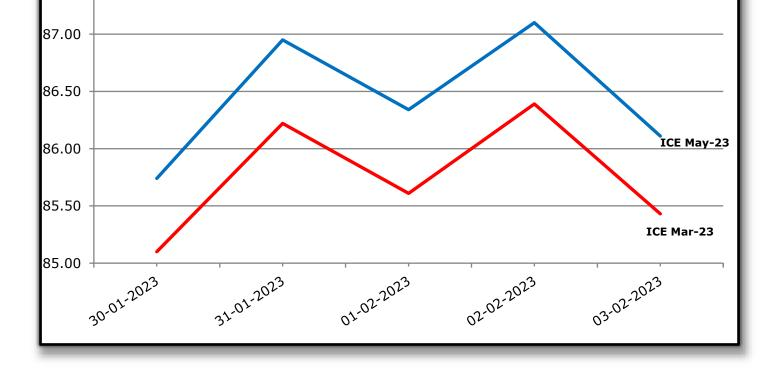




Foreign Indices					
D	Cotlook	10	CE		
Date	Spot Rate	Mar-23	May-23		
30-01-2023	102.00	85.10	85.74		
31-01-2023	100.40	86.22	86.95		
01-02-2023	101.35	85.61	86.34		
02-02-2023	100.95	86.39	87.10		
03-02-2023	101.70	85.43	86.11		



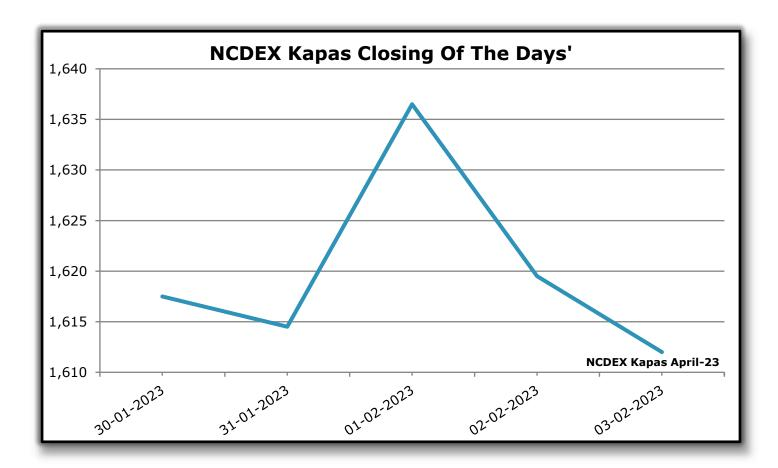
ICE Closing Of The Days'



www.gujcot.com



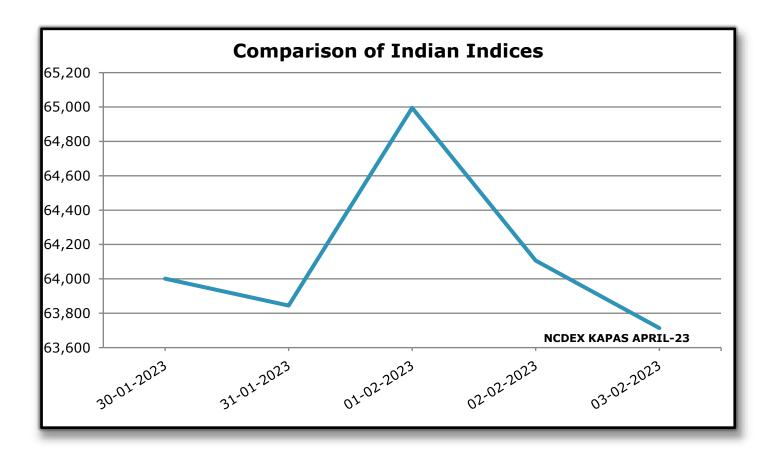
Indian Indices				
Date	NCDEX Kapas			
	April			
30-01-2023	1,617.50			
31-01-2023	1,614.50			
01-02-2023	1,636.50			
02-02-2023	1,619.50			
03-02-2023	1,612.00			





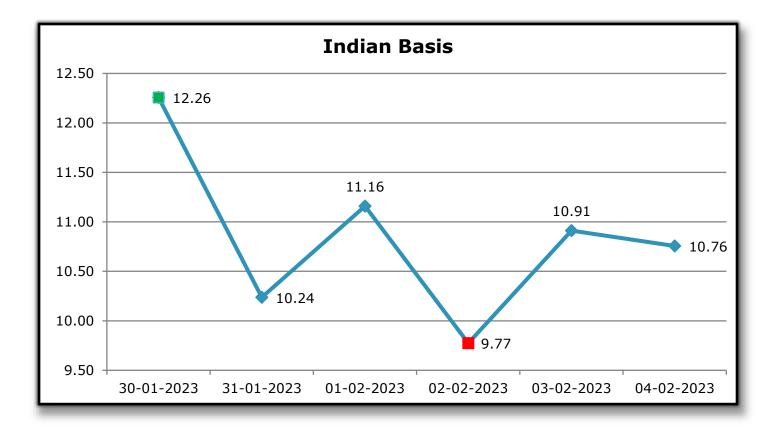
Indian Indices in Candy Rate			
Data	NCDEX Kapas		
Date	April		
30-01-2023	64,001		
31-01-2023	63,845		
01-02-2023	64,995		
02-02-2023	64,106		
03-02-2022	63,714		

Remark :- For NCDEX Kapas we have taken seed rate 675/20 Kg to convert in Candy.



Sujaral

Indian Basis							
DATE	29 MM	USD-INR	CENTS/LB	ICE MAR	BASIS		
30-01-2023	62,200	81.49	97.36	85.10	12.26		
31-01-2023	61,950	81.92	96.46	86.22	10.24		
01-02-2023	62,150	81.92	96.77	85.61	11.16		
02-02-2023	61,950	82.17	96.16	86.39	9.77		
03-02-2023	61,800	81.82	96.34	85.43	10.91		
04-02-2023	61,700	81.82	96.19	85.43	10.76		





IN THE WEEK AHEAD

- Friday at 2:30 p.m. Central Commitments of Traders
- Wednesday at 11:00 a.m. Central February WASDE Report
- Thursday at 7:30 a.m. Central Export Sales Report
- Thursday at 2:30 p.m. Central Cotton On-Call

One stop solution for all cotton related reports and information.

Visit <u>https://www.gujcot.com</u>. It's updated every day in real time.

You can view

- Gujarat Daily Spot Rate at 5:30 pm and Historical Data
- Gujarat Latest Pressing Report and Historical Data
- Daily Weather Report
- Cotton Advisory Board Balance sheet and Area, Production, Yield reports from cotton season 1991-1992 to 2017-2018 estimate available from Menu->Reports
- All Historical Gujcot Weekly Reports Menu->Reports
- All India Cotton Sowing data
- Gujarat Cotton Sowing District wise Report
- US Export Sales Report
- US Crop Progress Report
- China Cotton Auction Update
- International Cotton Indices and Spot Rates.
- USDA WASDE Report
- ICE Cotton On Call Report
- And All other National & International reports and upcoming events

Report Sponsors:

Click on Sponsor's Logo to visit Sponsor's Website





"eCotton - domestic"-Mobile Application Cotton Bales Trading Platform For Ginners, Spinners, Traders, Exporters & Brokers



Report prepared by

Kalpesh Patel

Manager

Gujcot Trade Association